HUMBOLDT COUNTY CHILDREN AND FAMILIES COMMISSION

AUDIT REPORT June 30, 2023



HUMBOLDT COUNTY CHILDREN AND FAMILIES COMMISSION

EUREKA, CALIFORNIA

JUNE 30, 2023

COMMISSION MEMBERSHIP

NAME	POSITION	TERM EXPIRES
Lorey Keele (Co-Chair)	Community Services Director, Redwood Community Action Agency	January 2026
Connie Sundberg (Co-Chair)	Division Director, Changing Tides Family Services	December 2025
Michelle Bushnell (Vice Chair)	Humboldt Board of Supervisors	January 2024
Megan Blanchard	Public Health Nursing Director, Public Health Branch, Dept. of Health and Human Services	December 2024
Brian Davis	Community Member	January 2026
Wendy Hill	Child Development Center, College of the Redwoods	January 2026
Hyun-Kyung You	Child Development Department, Humboldt State University	January 2026

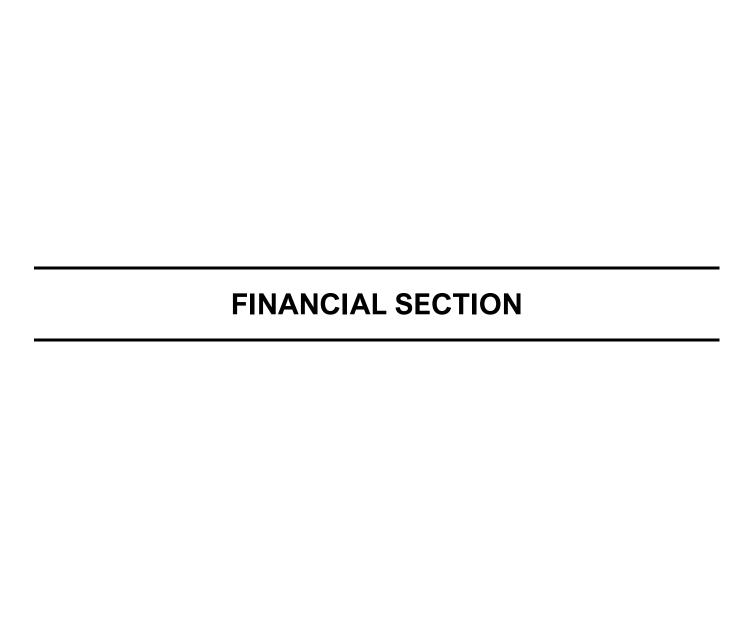
Executive Director

Mary Ann Hansen

HUMBOLDT COUNTY CHILDREN AND FAMILIES COMMISSION TABLE OF CONTENTS JUNE 30, 2023

FINANCIAL SECTION

Report on the Audit of the Financial Statements	1
Management's Discussion and Analysis	
Basic Financial Statements	
Government-wide Financial Statements	
Statement of Net Position	9
Statement of Activities	10
Fund Financial Statements	
Governmental Funds – Balance Sheet	11
Reconciliation of the Governmental Funds Balance Sheet to the Statement of Net Position	12
Governmental Funds - Statement of Revenues, Expenditures, and Changes in Fund Balances	13
Reconciliation of the Governmental Funds Statement of Revenues, Expenditures, and Changes in Fund	
Balances to the Statement of Activities	14
Notes to Financial Statements	15
REQUIRED SUPPLEMENTARY INFORMATION	
	00
General Fund – Budgetary Comparison Schedule	32
Schedule of the Commission's Proportionate Share of the Net Pension Liability - CalPERS	33
Schedule of Commission Contributions - CalPERS	
Notes to Required Supplementary Information	35
SUPPLEMENTARY INFORMATION	
Combining Balance Sheet	36
Combining Statement of Revenues, Expenditures, and Changes in Fund Balances	
Combining Balance Sheet – General Fund Sub-Funds	
Combining Statement of Revenues, Expenditures, and Changes in Fund Balances – General Fund Sub-Funds	
Notes to Supplementary Information	
OTHER INDEPENDENT AUDITORS' REPORTS	
Report on Internal Control Over Financial Reporting and on Compliance and Other Matters Based on	
an Audit of Financial Statements Performed in Accordance with Government Auditing Standards	41
Report on State Compliance	
SCHEDULE OF FINDINGS AND QUESTIONED COSTS	
SCHEDULE OF FINDINGS AND QUESTIONED COSTS	
Summary of Auditors' Results	
Schedule of Findings and Questioned Costs	47
Summary Schedule of Prior Audit Findings	48



REPORT ON THE AUDIT OF THE FINANCIAL STATEMENTS

Independent Auditors' Report

Board of Commissioners Humboldt County Children and Families Commission Eureka, California

Report on the Audit of the Financial Statements

Opinions

We have audited the accompanying financial statements of the governmental activities, the major fund, and the aggregate remaining fund information of the Humboldt County Children and Families Commission, as of and for the year ended June 30, 2023, and the related notes to the financial statements, which collectively comprise the Humboldt County Children and Families Commission's basic financial statements as listed in the table of contents.

In our opinion, the financial statements referred to above present fairly, in all material respects, the respective financial position of the governmental activities, the major fund, and the aggregate remining fund information of the Humboldt County Children and Families Commission, as of June 30, 2023, and the respective changes in financial position for the year then ended in accordance with accounting principles generally accepted in the United States of America.

Basis for Opinions

We conducted our audit in accordance with auditing standards generally accepted in the United States of America and the standards applicable to financial audits contained in *Government Auditing Standards*, issued by the Comptroller General of the United States. Our responsibilities under those standards are further described in the Auditors' Responsibilities for the Audit of the Financial Statements section of our report. We are required to be independent of the Commission and to meet certain ethical responsibilities, in accordance with the relevant ethical requirements relating to our audit. We believe that the audit evidence we have obtained is sufficient and appropriate to provide a basis for our audit opinions.

Responsibilities of Management for the Financial Statements

Management is responsible for the preparation and fair presentation of these financial statements in accordance with accounting principles generally accepted in the United States of America; this includes the design, implementation, and maintenance of internal control relevant to the preparation and fair presentation of financial statements that are free from material misstatement, whether due to fraud or error.

In preparing the financial statements, management is required to evaluate whether there are conditions or events, considered in the aggregate, that raise substantial doubt about the Commission's ability to continue as a going concern for twelve months beyond the financial statement date, including any currently known information that may raise substantial doubt shortly thereafter.

Auditor's Responsibilities for the Audit of the Financial Statements

Our objectives are to obtain reasonable assurance about whether the financial statements as a whole are free from material misstatement, whether due to fraud or error, and to issue an auditor's report that includes our opinions. Reasonable assurance is a high level of assurance but is not absolute assurance and therefore is not a guarantee that an audit conducted in accordance with generally accepted auditing standards and *Government Auditing Standards* will always detect a material misstatement when it exists. The risk of not detecting a material misstatement resulting from fraud is higher than for one resulting from error, as fraud may involve collusion, forgery, intentional omissions, misrepresentations, or the override of internal control. Misstatements are considered material if there is a substantial likelihood that, individually or in the aggregate, they would influence the judgement made by a reasonable user of the financial statements.

In performing an audit in accordance with generally accepted auditing standards and Government Auditing Standards, we:

- Exercise professional judgement and maintain professional skepticism throughout the audit.
- Identify and assess the risks of material misstatement of the financial statements, whether due to fraud or
 error, and design and perform audit procedures responsive to those risks. Such procedures include
 examining, on a test basis, evidence regarding the amounts and disclosures in the financial statements.
- Obtain an understanding of internal control relevant to the audit in order to design audit procedures that are
 appropriate in the circumstances, but not for the purpose of expressing an opinion on the effectiveness of
 the Commission's internal control. Accordingly, no such opinion is expressed.
- Evaluate the appropriateness of accounting policies used and the reasonableness of significant accounting estimates made by management, as well as evaluate the overall presentation of the financial statements.
- Conclude whether, in our judgement, there are conditions or events, considered in the aggregate, that raise substantial doubt about the Commission's ability to continue as a going concern for a reasonable period of time.

We are required to communicate with those charged with governance regarding, among other matters, the planned scope and timing of the audit, significant audit findings, and certain internal control-related matters that we identified during the audit.

Required Supplementary Information

Accounting principles generally accepted in the United States of America require that the required supplementary information, such as budgetary comparison information, schedule of proportionate share of net pension liability, and schedule of the commission contributions for pensions, be presented to supplement the basic financial statements. Such information, although not part of the basic financial statements, is required by the Governmental Accounting Standards Board who considers it to be an essential part of financial reporting for placing the basic financial statements in appropriate operational, economic, or historical context. We have applied certain limited procedures to the required supplementary information in accordance with auditing standards generally accepted in the United States of America, which consisted of inquiries of management about the methods of preparing the information and comparing the information for consistency with management's responses to our inquiries, the basic financial statements, and other knowledge we obtained during our audit of the basic financial statements. We do not express an opinion or provide any assurance on the information because the limited procedures do not provide us with sufficient evidence to express an opinion or provide any assurance.

Supplementary Information

Our audit was conducted for the purpose of forming opinions on the financial statements that collectively comprise the Commission's basic financial statements. The organizational table and summary schedules listed in the table of contents are presented for purposes of additional analysis and are not a required part of the basic financial statements.

Supplementary Information (continued)

The supplementary information is the responsibility of management and was derived from and relates directly to the underlying accounting and other records used to prepare the basic financial statements. The information has been subjected to the auditing procedures applied in the audit of the basic financial statements and certain additional procedures, including comparing and reconciling such information directly to the underlying accounting and other records used to prepare the basic financial statements or to the basic financial statements themselves, and other additional procedures in accordance with auditing standards generally accepted in the United States of America. In our opinion, the supplementary information is fairly stated, in all material respects, in relation to the basic financial statements as a whole.

Other Reporting Required by Government Auditing Standards

In accordance with *Government Auditing Standards*, we have also issued our report dated October 31, 2023 on our consideration of Commission's internal control over financial reporting and on our tests of its compliance with certain provisions of laws, regulations, contracts, and grant agreements and other matters. The purpose of that report is solely to describe the scope of our testing of internal control over financial reporting and compliance and the results of that testing, and not to provide an opinion on the effectiveness of Commission's internal control over financial reporting or on compliance. That report is an integral part of an audit performed in accordance with *Government Auditing Standards* in considering Commission's internal control over financial reporting and compliance.

San Diego, California October 31, 2023

Christy White, Inc.

HUMBOLDT COUNTY CHILDREN AND FAMILIES COMMISSION MANAGEMENT'S DISCUSSION AND ANALYSIS

INTRODUCTION

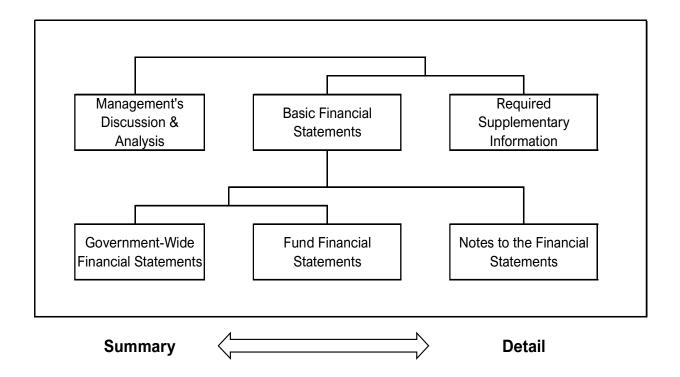
Our discussion and analysis of Humboldt County Children and Families Commission's (the Commission) financial performance provides an overview of the Commission's financial activities for the fiscal year ended June 30, 2023. It should be read in conjunction with the Commission's financial statements, which follow this section.

FINANCIAL HIGHLIGHTS

- The Commission's total net position was \$3,262,845 at June 30, 2023. This was a decrease of \$559,936 from the prior year, after restatement.
- Overall program and general revenues were \$2,294,028 which was less than expenses of \$2,853,964.

OVERVIEW OF FINANCIAL STATEMENTS

Components of the Financials Section



HUMBOLDT COUNTY CHILDREN AND FAMILIES COMMISSION MANAGEMENT'S DISCUSSION AND ANALYSIS, continued FOR THE YEAR ENDED JUNE 30, 2023

OVERVIEW OF FINANCIAL STATEMENTS (continued)

Components of the Financials Section (continued)

This annual report consists of three parts – Management's Discussion and Analysis (this section), the basic financial statements, and required supplementary information. The three sections together provide a comprehensive overview of the Commission. The basic financial statements are comprised of two kinds of statements that present financial information from different perspectives:

- **Government-wide financial statements**, which comprise the first two statements, provide both short-term and long-term information about the entity's overall financial position.
- Fund financial statements focus on reporting the individual parts of Commission operations in more detail.

 The fund financial statements comprise the remaining statements.
 - ▶ **Governmental Funds** provide a detailed *short-term* view that helps you determine whether there are more or fewer financial resources that can be spent in the near future to finance the Commission's programs.

The financial statements also include notes that explain some of the information in the statements and provide more detailed data. The basic financial statements are followed by a section of required and other supplementary information that further explain and support the financial statements.

Government-Wide Statements

The government-wide statements report information about the Commission as a whole using accounting methods similar to those used by private-sector companies. The statement of net position includes all of the government's assets and liabilities. All of the current year's revenues and expenses are accounted for in the statement of activities, regardless of when cash is received or paid.

The two government-wide statements report the Commission's net position and how it has changed. Net position is one way to measure the Commission's financial health. Over time, increases or decreases in the Commission's net position are an indicator of whether its financial health is improving or deteriorating, respectively.

The government-wide financial statements of the Commission include governmental activities. All of the Commission's basic services are included here, such as program services, evaluation expenses, and administrative expenses. State Children and Families Commission Proposition 10 funding finance most of these activities.

HUMBOLDT COUNTY CHILDREN AND FAMILIES COMMISSION MANAGEMENT'S DISCUSSION AND ANALYSIS, continued JUNE 30, 2023

FINANCIAL ANALYSIS OF THE ENTITY AS A WHOLE

Net Position

The Commission's net position was \$3,262,845 at June 30, 2023, as reflected in the table below. Restricted net position is reported separately to show legal constraints from debt covenants and enabling legislation that limit the Commission's ability to use that net position for day-to-day operations.

	Governmental Activities					
	2023 2022		2022	Net Chang		
ASSETS						
Current and other assets	\$	4,839,732	\$	5,558,063	\$	(718,331)
Total Assets		4,839,732		5,558,063		(718,331)
DEFERRED OUTFLOWS OF RESOURCES						
Deferred outflows related to pensions		568,961		398,105		170,856
Total Deferred Outflows of Resources		568,961		398,105		170,856
LIABILITIES						
Current liabilities		247,709		356,925		109,216
Long-term liabilities		1,443,666		809,493		(634,173)
Total Liabilities		1,691,375		1,166,418		(524,957)
DEFERRED INFLOWS OF RESOURCES						
Deferred inflows related to pensions		454,473		328,009		126,464
Total Deferred Inflows of Resources		454,473		328,009		126,464
NET POSITION						
Restricted		3,262,845		4,461,741		(1,198,896)
Total Net Postion	\$	3,262,845	\$	4,461,741	\$	(1,198,896)

HUMBOLDT COUNTY CHILDREN AND FAMILIES COMMISSION MANAGEMENT'S DISCUSSION AND ANALYSIS, continued JUNE 30, 2023

FINANCIAL ANALYSIS OF THE ENTITY AS A WHOLE (continued)

Changes in Net Position

The results of this year's operations for the Commission as a whole are reported in the Statement of Activities. The table below takes the information from the Statement of Activities and rearranges it, so you can see our total revenues and expenses, for the year.

	Governmental Activities					
	2023			2022		et Change
REVENUES						
Program revenues						
Operating grants and contributions	\$	2,243,496	\$	1,683,260	\$	560,236
General revenues						
Other	50,532		71,500		(20,968)	
Total Revenues		2,294,028		1,754,760		539,268
EXPENSES						
Program services		1,854,854		1,128,247		726,607
Implementation expenses						
Administrative expenses		999,110		724,085		275,025
Total Expenses		2,853,964		1,852,332		1,001,632
Change in net position	(559,936) (97,5		(97,572)		(462,364)	
Net Position - Beginning, as restated		3,822,781		4,559,313		(736,532)
Net Position - Ending	\$	3,262,845	\$	4,461,741	\$	(1,198,896)

The total expenses related to governmental activities this year were \$2,853,964 (refer to the table above).

FINANCIAL ANALYSIS OF THE COMMISSION'S MAJOR FUNDS

The financial performance of the Commission as a whole is reflected in its governmental funds as well. As the Commission completed this year, its governmental funds reported a combined fund balance of \$4,592,023, which is more than this year's restated beginning fund balance of \$4,562,178. The Commission's General Fund had \$245 more in operating revenues than expenditures for the year ended June 30, 2023.

CURRENT YEAR BUDGET 2022-2023

During the fiscal year, budget revisions and appropriation transfers are presented to the Commission for their approval on a regular basis to reflect changes to both revenues and expenditures that become known during the year.

HUMBOLDT COUNTY CHILDREN AND FAMILIES COMMISSION MANAGEMENT'S DISCUSSION AND ANALYSIS, continued JUNE 30, 2023

CAPITAL ASSET AND DEBT ADMINISTRATION

Capital Assets

By the end of 2022-2023 the Commission did not have capital assets over the capitalization threshold of \$5,000.

Long-Term Liabilities

At year-end, the Commission had \$1,443,666 in long-term liabilities, an increase of \$634,173 from last year – as shown in the table below. (More detailed information about the Commission's long-term liabilities is presented in footnotes to the financial statements.)

	Governmental Activities						
		2023		2022	Ne	t Change	
LONG-TERM LIABILITIES						·	
Compensated absences	\$	33,475	\$	19,154	\$	14,321	
Net pension liability		1,410,191		790,339		619,852	
Total Long-term Liabilities	\$	1,443,666	\$	809,493	\$	634,173	

CONTACTING THE COMMISSION'S FINANCIAL MANAGEMENT

This financial report is designed to provide our citizens, taxpayers, and investors and creditors with a general overview of the Commission's finances and to show the Commission's accountability for the money it receives. If you have questions about this report or need any additional financial information, contact First 5 Humboldt, 325 Second Street, Suite 201, Eureka, CA 95501.

HUMBOLDT COUNTY CHILDREN AND FAMILIES COMMISSION STATEMENT OF NET POSITION JUNE 30, 2023

	Governmental Activities				
ASSETS					
Cash and cash equivalents	\$	4,166,139			
Accounts receivable		673,593			
Total Assets		4,839,732			
DEFERRED OUTFLOWS OF RESOURCES					
Deferred outflows related to pensions		568,961			
Total Deferred Outflows of Resources		568,961			
LIABILITIES					
Accrued liabilities		247,709			
Long-term liabilities, non-current portion		1,443,666			
Total Liabilities		1,691,375			
DEFERRED INFLOWS OF RESOURCES					
Deferred inflows related to pensions		454,473			
Total Deferred Inflows of Resources		454,473			
NET POSITION					
Restricted					
Local initiatives and program sustainability		3,262,845			
Total Net Position	\$	3,262,845			

HUMBOLDT COUNTY CHILDREN AND FAMILIES COMMISSION STATEMENT OF ACTIVITIES FOR THE YEAR ENDED JUNE 30, 2023

	Governmental Activities	
Program Revenues		
State Children and Families Commission - Prop 10	\$	821,891
State Children and Families Commission - Impact Funds		165,496
State Children and Families Commission - Other		822,844
Other local revenues		433,265
Total Program Revenues		2,243,496
Program Expenses		
Program services		1,854,854
Implementation expenses		
Administrative expenses		999,110
Total Program Expenses		2,853,964
Net Program Revenue (Expenses)		(610,468)
General Revenues		
Interest income		50,532
Total General Revenues		50,532
CHANGE IN NET POSITION		(559,936)
Net Position - Beginning, as restated		3,822,781
Net Position - Ending	\$	3,262,845

HUMBOLDT COUNTY CHILDREN AND FAMILIES COMMISSION GOVERNMENTAL FUNDS BALANCE SHEET JUNE 30, 2023

	Ge	neral Fund	Non-Major overnmental Funds	G	Total overnmental Funds
ASSETS	•				
Cash and cash equivalents	\$	3,922,235	\$ 243,904	\$	4,166,139
Accounts receivable		603,226	70,367		673,593
Total Assets	\$	4,525,461	\$ 314,271	\$	4,839,732
LIABILITIES					
Accrued liabilities	\$	244,647	\$ 3,062	\$	247,709
Total Liabilities		244,647	3,062		247,709
FUND BALANCE					
Restricted					
First 5 CA funds		-	311,209		311,209
Committed					
Sustainability fund		3,212,961	-		3,212,961
Programs and program services		1,067,853	-		1,067,853
Total Fund Balances		4,280,814	311,209		4,592,023
Total Liabilities and Fund Balance	\$	4,525,461	\$ 314,271	\$	4,839,732

HUMBOLDT COUNTY CHILDREN AND FAMILIES COMMISSION RECONCILIATION OF THE GOVERNMENTAL FUNDS BALANCE SHEET TO THE STATEMENT OF NET POSITION JUNE 30, 2023

Total Fund Balance - Governmental Funds		\$	4,592,023
Amounts reported for assets and liabilities for governmental activities in the statement of net position are different from amounts reported in governmental funds because:			
Long-term liabilities: In governmental funds, only current liabilities are reported. In the statement of net position, all liabilities, including long-term liabilities, are reported. Long-term liabilities relating to governmental activities consist of: Compensated absences Net pension liability	\$ 33,475 1,410,191	-	(1,443,666)
Deferred outflows and inflows of resources relating to pensions: In governmental funds, deferred outflows and inflows of resources relating to pensions are not reported because they are applicable to future periods. In the statement of net position, deferred outflows and inflows of resources relating to pensions are reported.			
Deferred outflows of resources related to pensions Deferred inflows of resources related to pensions	\$ 568,961 (454,473)	<u>-</u>	114,488
Total Net Position - Governmental Activities		\$	3,262,845

HUMBOLDT COUNTY CHILDREN AND FAMILIES COMMISSION GOVERNMENTAL FUNDS STATEMENT OF REVENUES, EXPENDITURES, AND CHANGES IN FUND BALANCES FOR THE YEAR ENDED JUNE 30, 2023

	Gei	neral Fund	Non-Major Governmental Funds	G	Total overnmental Funds
REVENUES					
State Children and Families Commission - Prop 10	\$	821,891	\$ -	\$	821,891
State Children and Families Commission - Impact Funds		-	165,496		165,496
State Children and Families Commission - Other		822,844	-		822,844
Other local revenues		433,265	-		433,265
Interest		50,532	-		50,532
Total Revenues		2,128,532	165,496		2,294,028
EXPENDITURES					
Program expenditures					
Program services		1,724,583	135,896		1,860,479
Administrative expenditures					
Salaries and employee benefits		267,593	-		267,593
Professional services		17,443	-		17,443
Special department expense		11,477	-		11,477
Office supplies and expense		29,005	-		29,005
Insurance		7,991	-		7,991
Rent		34,076	-		34,076
County of Humboldt overhead charges		25,123	-		25,123
Total Expenditures		2,128,287	135,896		2,264,183
NET CHANGE IN FUND BALANCE		245	29,600		29,845
Fund Balance - Beginning, as restated		4,280,569	281,609		4,562,178
Fund Balance - Ending	\$	4,280,814	\$ 311,209	\$	4,592,023

HUMBOLDT COUNTY CHILDREN AND FAMILIES COMMISSION RECONCILIATION OF THE GOVERNMENTAL FUNDS STATEMENT OF REVENUES, EXPENDITURES, AND CHANGES IN FUND BALANCES TO THE STATEMENT OF ACTIVITIES FOR THE YEAR ENDED JUNE 30, 2023

Net Change in Fund Balances - Governmental Funds

29,845

\$

Amounts reported for governmental activities in the statement of activities are different from amounts reported in governmental funds because:

Compensated absences:

In governmental funds, compensated absences are measured by the amounts paid during the period. In the statement of activities, compensated absences are measured by the amount earned. The difference between compensated absences paid and compensated absences earned, was:

(14,321)

Pensions:

In governmental funds, pension costs are recognized when employer contributions are made, in the government-wide statement of activities, pension costs are recognized on the accrual basis. This year, the difference between accrual-basis pension costs and employer contributions was:

(575,460)

Change in Net Position of Governmental Activities

\$ (559,936)

NOTE 1 – SUMMARY OF SIGNIFICANT ACCOUNTING POLICIES

A. Financial Reporting Entity

The Humboldt County Children and Families Commission (Commission), was established as a public agency by the County of Humboldt Ordinance 2185 on December 15, 1998 in accordance with California Health and Safety Code Section 130140, as a result of the California Children and Families First Act of 1998. This act was passed by Proposition 10 and requires a 50-cent increase of the tax on cigarettes, of which 80% of the monies would be distributed to County Commissions. The revenues from this tax are earmarked to meet early childhood development needs of children ages prenatal to age five. Additional information regarding the Humboldt County Children and Families Commission is located on http://www.humkids.org.

B. Component Units

Component units are legally separate organizations for which the Commission is financially accountable. Component units may also include organizations that are fiscally dependent on the Commission in that the Commission approves their budget, the issuance of their debt or the levying of their taxes. In addition, component units are other legally separate organizations for which the Commission is not financially accountable but the nature and significance of the organization's relationship with the Commission is such that exclusion would cause the Commission's financial statements to be misleading or incomplete. The Commission has no such component units. In addition, the Commission is not aware of any entity that would be financially accountable for the Commission that would result in the Commission being considered a component unit of that entity.

C. Basis of Presentation

Government-Wide Statements. The statement of net position and the statement of activities display information about the primary government (the Commission). These statements include the financial activities of the overall government. Governmental activities generally are financed through taxes, intergovernmental revenue, and other non-exchange transactions.

The statement of activities presents a comparison between direct expenses and program revenue for the Commission's governmental activity. Direct expenses are those that are specifically associated with the Commission. Program revenues include grants and contributions that are restricted to meeting the operational or capital requirements of the Commission. Revenues that are not classified as program revenues, including investment income, are presented as general revenues.

Fund Financial Statements. The governmental fund financial statements are reported using the current financial resources measurement focus. Under this method, revenues are recognized when measurable and available to finance expenditures of the current period. Proposition 10 taxes and investment income are accrued when their receipt occurs within sixty days after the end of the accounting period so as to be both measurable and available. All receivables are expected to be collected within the current year. Expenditures are generally recorded when a liability is incurred, as under accrual accounting.

Nonexchange transactions, in which the Commission gives (or receives) value without directly receiving (or giving) equal value in exchange, include Proposition 10 taxes and grants. Revenues from Proposition 10 taxes are recognized when all eligibility requirements are met which coincides with the State apportions Proposition 10 tax revenues to the Commission. Revenues from grants are recognized in the fiscal year in which all eligibility requirements have been satisfied.

NOTE 1 – SUMMARY OF SIGNIFICANT ACCOUNTING POLICIES (continued)

C. Basis of Presentation (continued)

General Fund: The General Fund is the main operating fund of the Commission. It accounts for all financial resources of the general government. The Commission operates sub-funds within the general fund. These funds include: Proposition 10-Children and Families Fund (General Fund) and HCCFC Sustainability Fund. The activity within the General Fund sub-funds is rolled into the General Fund for financial statement purposes, in accordance with the fund type definitions promulgated by GASB Statement No. 54.

Non-Major Governmental Funds

Special Revenue Funds: Special revenue funds are used to account for and report the proceeds of specific revenue sources that are restricted or committed to expenditures for specified purposes other than debt service or capital projects. The Commission maintains the following special revenue fund: First 5 CA Fund.

D. Basis of Accounting – Measurement Focus

Government-Wide Financial Statements

The government-wide financial statements are reported using the economic resources measurement focus. The government-wide financial statements are reported using the accrual basis of accounting. Revenues are recorded when earned and expenses are recorded at the time liabilities are incurred, regardless of when the related cash flows take place.

Net Position equals assets and deferred outflows of resources minus liabilities and deferred inflows of resources. Net investment in capital assets consists of capital assets, net of accumulated depreciation, reduced by the outstanding balances of any borrowings used for the acquisition, construction or improvement of those assets. The net position should be reported as restricted when constraints placed on its use are either externally imposed by creditors (such as through debt covenants), grantors, contributors, or laws or regulations of other governments or imposed by law through constitutional provisions or enabling legislation. When both restricted and unrestricted net position is available, restricted resources are used only after the unrestricted resources are depleted.

E. <u>Assets, Deferred Outflow of Resources, Liabilities, Deferred Inflows of Resources, Fund Balance and Net Position</u>

Cash and Cash Equivalents

The Commission's cash and cash equivalents consist of cash on hand, demand deposits and short-term investments with original maturities of three months or less from the date of acquisition. Cash equivalents also include cash with county treasury balances for purposes of the statement of cash flows.

Accounts Receivable

These amounts represent receivables from other local governments. Management believes its receivables to be fully collectible, and accordingly, no allowance for doubtful accounts is required.

NOTE 1 – SUMMARY OF SIGNIFICANT ACCOUNTING POLICIES (continued)

E. <u>Assets, Deferred Outflow of Resources, Liabilities, Deferred Inflows of Resources, Fund Balance and Net Position (continued)</u>

Compensated Absences

Accumulated unpaid employee vacation benefits are accrued as a liability as the benefits are earned. The entire compensated absence liability is reported on the government-wide financial statements. For governmental funds, the current portion of unpaid compensated absences is recognized upon the occurrence of relevant events such as employee resignations and retirements that occur prior to year-end that have not yet been paid with expendable available financial resource. These amounts are recorded in the General Fund.

Accumulated sick leave benefits are not recognized as liabilities of the Commission. The Commission's policy is to record sick leave as an operating expense in the period taken because such benefits do not vest, nor is payment probable; however, unused sick leave is added to the creditable service period for calculation of retirement benefits when the employee retires.

Accrued Liabilities and Long-Term Obligations

All payables, accrued liabilities, and long-term obligations are reported in the government-wide financial statements. In general, governmental fund payables and accrued liabilities that, once incurred, are paid in a timely manner and in full from current financial resources are reported as obligations of the funds.

Pensions

For purposes of measuring the net pension liability, deferred outflows of resources and deferred inflows of resources related to pensions, and pension expense, information about the fiduciary net position of the defined benefit pension plan (the Plan) of the California Public Employees' Retirement System (CalPERS) and additions to/deductions from the Plan's fiduciary net position have been determined on the same basis as they are reported by the Plan. For this purpose, benefit payments (including refunds of employee contributions) are recognized when due and payable in accordance with the benefit terms. Investments are reported at fair value.

Deferred Outflows/Deferred Inflows of Resources

In addition to assets, the Commission will sometimes report a separate section for deferred outflows of resources. This separate financial statement element, deferred outflows of resources, represents a consumption of net position that applies to a future period and so will not be recognized as an outflow of resources (expense/expenditure) until then.

In addition to liabilities, the Commission will sometimes report a separate section for deferred inflows of resources. This separate financial statement element, deferred inflows of resources, represents an acquisition of net position that applies to a future period and so will not be recognized as an inflow of resources (revenue) until that time.

NOTE 1 – SUMMARY OF SIGNIFICANT ACCOUNTING POLICIES (continued)

E. <u>Assets, Deferred Outflow of Resources, Liabilities, Deferred Inflows of Resources, Fund Balance and Net Position (continued)</u>

Fund Balance

Fund balance is divided into five classifications based primarily on the extent to which the Commission is bound to observe constraints imposed upon the use of the resources in the governmental funds. The classifications are as follows:

Nonspendable - The nonspendable fund balance classification reflects amounts that are not in spendable form. Examples include inventory, lease receivables (net of related deferred inflows), prepaid items, the long-term portion of loans receivable, and nonfinancial assets held for resale. This classification also reflects amounts that are in spendable form but that are legally or contractually required to remain intact, such as the principal of a permanent endowment.

Restricted - The restricted fund balance classification reflects amounts subject to externally imposed and legally enforceable constraints. Such constraints may be imposed by creditors, grantors, contributors, or laws or regulations of other governments, or may be imposed by law through constitutional provisions or enabling legislation.

Committed - The committed fund balance classification reflects amounts subject to internal constraints self-imposed by formal action. The constraints giving rise to committed fund balance must be imposed no later than the end of the reporting period. The actual amounts may be determined subsequent to that date but prior to the issuance of the financial statements. In contrast to restricted fund balance, committed fund balance may be redirected by the government to other purposes as long as the original constraints are removed or modified in the same manner in which they were imposed, that is, by the same formal action.

Assigned - The assigned fund balance classification reflects amounts that the government *intends* to be used for specific purposes. Assignments may be established either by the Commission Membership or by a designee of the governing body, and are subject to neither the restricted nor committed levels of constraint. In contrast to the constraints giving rise to committed fund balance, constraints giving rise to assigned fund balance are not required to be imposed, modified, or removed by formal action of the Commission Membership. The action does not require the same level of formality and may be delegated to another body or official. Additionally, the assignment need not be made before the end of the reporting period, but rather may be made any time prior to the issuance of the financial statements.

Unassigned - In the General Fund, the unassigned fund balance classification reflects the residual balance that has not been assigned to other funds and that is not restricted, committed, or assigned to specific purposes. However, deficits that cannot be eliminated by reducing or eliminating amounts assigned to other purposes are reported as negative unassigned fund balance.

The Commission applies restricted resources first when expenditures are incurred for purposes for which either restricted or unrestricted (committed, assigned and unassigned) amounts are available. Similarly, within unrestricted fund balance, committed amounts are reduced first followed by assigned, and then unassigned amounts when expenditures are incurred for purposes for which amounts in any of the unrestricted fund balance classifications could be used.

NOTE 1 – SUMMARY OF SIGNIFICANT ACCOUNTING POLICIES (continued)

F. Interfund Activity

Exchange transactions between funds are reported as revenues in the seller funds and as expenditures/expenses in the purchaser funds. Flows of cash or goods from one fund to another without a requirement for repayment are reported as interfund transfers. Interfund transfers are reported as other financing sources/uses in governmental funds. Repayments from funds responsible for particular expenditures/expenses to the funds that initially paid for them are not presented in the financial statements. Interfund transfers are eliminated in the governmental activities columns of the statement of activities.

G. Estimates

The preparation of the financial statements in conformity with accounting principles generally accepted in the United States of America requires management to make estimates and assumptions that affect the amounts reported in the financial statements and accompanying notes. Actual results may differ from those estimates.

H. Budgetary Data

Formal budgetary integration is employed as a management control device during the year. The budget is adopted on a basis consistent with generally accepted governmental accounting principles.

I. New Accounting Pronouncements

GASB Statement No. 91 – In May 2019, GASB issued Statement No. 91, *Conduit Debt Obligations*. This standard's primary objectives are to provide a single method of reporting conduit debt obligations by issuers and eliminate diversity in practice associated with (1) commitments extended by issuers, (2) arrangements associated with conduit debt obligations, and (3) related note disclosures. The statement was postponed by GASB Statement No. 95 and is effective for periods beginning after December 15, 2021. The Commission has fully implemented this Statement as of June 30, 2023.

GASB Statement No. 96 – In May 2020, GASB issued Statement No. 96, *Subscription-Based Information Technology Arrangements*. This statement provides guidance on the accounting and financial reporting for subscription-based information technology arrangements (SBITAs) for governments. This statement defines a SBITA; establishes that a SBITA results in a right-to-use subscription asset—an intangible asset—and a corresponding subscription liability; provides the capitalization criteria for outlays other than subscription payments, including implementation costs of a SBITA; and requires note disclosures regarding a SBITA. To the extent relevant, the standards for SBITAs are based on the standards established in Statement No. 87, *Leases*, as amended. The statement is effective for periods beginning after June 15, 2022. The Commission has fully implemented this Statement as of June 30, 2023.

NOTE 1 – SUMMARY OF SIGNIFICANT ACCOUNTING POLICIES (continued)

I. New Accounting Pronouncements (continued)

GASB Statement No. 99 - In April 2022, GASB issued Statement No. 99, Omnibus 2022. The objectives of this statement are to enhance comparability in accounting and financial reporting and to improve the consistency of authoritative literature by addressing (1) practice issues that have been identified during implementation and application of certain GASB Statements and (2) accounting and financial reporting for financial guarantees. The statement addresses various practice issues, including: (a) clarification of provisions in Statement No. 87, Leases, as amended, related to the determination of the lease term, classification of a lease as a short-term lease, recognition and measurement of a lease liability and a lease asset, and identification of lease incentives, (b) disclosures related to nonmonetary transactions; clarification of provisions in Statement No. 34. Basic Financial Statements—and Management's Discussion and Analysis—for State and Local Governments, as amended, related to the focus of the government-wide financial statements, (c) terminology updates related to certain provisions of Statement No. 63, Financial Reporting of Deferred Outflows of Resources, Deferred Inflows of Resources, and Net Position, and (d) terminology used in Statement 53 to refer to resource flows statements. A portion of this statement was effective upon issuance, while the remaining portions of this statement were effective for periods beginning after June 15, 2022 and for periods beginning after June 15, 2023. The Commission has implemented the requirements that were effective upon issuance but has not yet determined the impact on the financial statements for the requirements of this statement that are not yet effective.

GASB Statement No. 100 – In June 2022, GASB issued Statement No. 100, *Accounting Changes and Error Corrections* – an amendment of GASB Statement No. 62. The primary objective of this statement is to enhance accounting and financial reporting requirements for accounting changes and error corrections to provide more understandable, reliable, relevant, consistent, and comparable information for making decisions or assessing accountability. This statement is effective for periods beginning after June 15, 2023. The Commission has not yet determined the impact on the financial statements.

GASB Statement No. 101 – In June 2022, GASB issued Statement No. 101, *Compensated Absences*. The objective of this statement is to better meet the information needs of financial statement users by updating the recognition and measurement guidance for compensated absences. That objective is achieved by aligning the recognition and measurement guidance under a unified model and by amending certain previously required disclosures. This statement is effective for periods beginning after December 15, 2023. The Commission has not yet determined the impact on the financial statements.

NOTE 2 - CASH AND INVESTMENTS

A. Summary of Cash and Investments

The Commission's cash and cash equivalent balance at June 30, 2023 consisted of the following:

	Go	vernmental
		ctivities
Cash in county - unrestricted	\$	426,841
Cash in bank		453,120
Local Agency Investment Fund		3,286,178
Total cash and investments	\$	4,166,139

B. Policies and Practices

The Commission maintains cash and investments with the Humboldt County Treasurer in an investment pool. On a quarterly basis the Treasurer allocates interest to participants based upon their average daily balances. Required disclosure information regarding categorization of investments and other deposit and investment risk disclosures can be found in the County's financial statements.

The County maintains written investment policies that address a wide variety of investment practices, including primary investment objectives, investment authority, allowable investment vehicles, investment maturity terms, eligible financial institutions, capital preservation, and cash flow management.

All cash deposits at the County conform to the California Government Code Section 53646 and are fully collateralized by governmental securities pledged for the purpose of Public Deposit Collateral.

Investment in County Treasury – The Humboldt County Treasurer's pooled investments are managed by the County Treasurer who reports on a monthly basis to the board of supervisors. In addition, the function of the County Treasury Oversight Committee is to review and monitor the County's investment policy. The committee membership includes the Treasurer and Tax Collector, the Auditor-Controller, Chief Administrative Officer, Superintendent of Schools Representative, and a public member. The fair value of the Commission's investment in the pool is based upon the Commission's pro-rata share of the fair value provided by the County Treasurer for the entire portfolio (in relation to the amortized cost of that portfolio). The balance available for withdrawal is based on the accounting records maintained by the County Treasurer, which is recorded on the amortized cost basis.

NOTE 2 – CASH AND INVESTMENTS (continued)

B. Policies and Practices (continued)

Local Agency Investment Fund (LAIF) – The Commission is considered to be a voluntary participant in the Local Agency Investment Fund (LAIF) that is regulated by California government code Section 16429 under the oversight of the Treasurer of the State of California. The fair value of the Commission's investment in the pool is reported in the accompanying financial statement at amounts based upon the Commission's pro-rata share of the fair value provided by LAIF for the entire LAIF portfolio (in relation to the amortized cost of that portfolio). The balance available for withdrawal is based on the accounting records maintained by the LAIF, which is recorded on the amortized cost basis.

C. General Authorizations

Except for investments by trustees of debt proceeds, the authority to invest Commission funds deposited with the county treasury is delegated to the County Treasurer and Tax Collector. Additional information about the investment policy of the County Treasurer and Tax Collector may be obtained from its website. The table below identifies the investment types permitted by California Government Code.

	Maximum Remaining	Maximum Percentage of	Maximum Investment in
Authorized Investment Type	Maturity	Portfolio	One Issuer
Local Agency Bonds, Notes, Warrants	5 years	None	None
Registered State Bonds, Notes, Warrants	5 years	None	None
U. S. Treasury Obligations	5 years	None	None
U. S. Agency Securities	5 years	None	None
Banker's Acceptance	180 days	40%	30%
Commercial Paper	270 days	25%	10%
Negotiable Certificates of Deposit	5 years	30%	None
Repurchase Agreements	1 year	None	None
Reverse Repurchase Agreements	92 days	20% of base	None
Medium-Term Corporate Notes	5 years	30%	None
Mutual Funds	N/A	20%	10%
Money Market Mutual Funds	N/A	20%	10%
Mortgage Pass-Through Securities	5 years	20%	None
County Pooled Investment Funds	N/A	None	None
Local Agency Investment Fund (LAIF)	N/A	None	None
Joint Powers Authority Pools	N/A	None	None

D. Interest Rate Risk

Interest rate risk is the risk that changes in market interest rates will adversely affect the fair value of an investment. Generally, the longer the maturity of an investment, the greater the sensitivity of its fair value to changes in market interest rates. The Commission manages its exposure to interest rate risk by investing in the County Treasury. The Commission maintains a pooled investment with the County Treasury with a fair value of approximately \$411,073 and an amortized book value of \$426,841. The average weighted maturity for this pool is 649 days. Additionally, the Commission maintains a pooled investment with the Local Agency Investment Fund with an amortized book value of \$3,286,178 which approximates the fair value.

NOTE 2 – CASH AND INVESTMENTS (continued)

E. Credit Risk

Credit risk is the risk that an issuer of an investment will not fulfill its obligation to the holder of the investment. This is measured by the assignment of a rating by a nationally recognized statistical rating organization. The investments in the County Treasury and Local Agency Investment Fund are not required to be rated. As of June 30, 2023, the pooled investments in the County Treasury and Local Agency Investment Fund were not rated.

F. Custodial Credit Risk - Deposits

This is the risk that in the event of a bank failure, the Commission's deposits may not be returned to it. The Commission does not have a policy for custodial credit risk for deposits. However, the California Government Code requires that a financial institution secure deposits made by state or local governmental units by pledging securities in an undivided collateral pool held by a depository regulated under state law. The market value of the pledged securities in the collateral pool must equal at least 110 percent of the total amount deposited by the public agencies. California law also allows financial institutions to secure public deposits by pledging first trust deed mortgage notes having a value of 150 percent of the secured public deposits and letters of credit issued by the Federal Home Loan Bank of San Francisco having a value of 105 percent of the secured deposits. As of June 30, 2023, \$203,120 of the Commission's bank balance was exposed to custodial credit risk.

G. Fair Value

The Commission categorizes the fair value measurements of its investments based on the hierarchy established by generally accepted accounting principles. The fair value hierarchy is based on the valuation inputs used to measure an asset's fair value. The following provides a summary of the hierarchy used to measure fair value:

Level 1 - Quoted prices (unadjusted) in active markets for identical assets.

Level 2 - Observable inputs other than Level 1 prices such as quoted prices for similar assets in active markets, quoted prices for identical or similar assets in markets that are not active, or other inputs that are observable, either directly or indirectly.

Level 3 - Unobservable inputs should be developed using the best information available under the circumstances, which might include the Commission's own data. The Commission should adjust that data if reasonable available information indicates that other market participants would use different data or certain circumstances specific to the Commission are not available to other market participants.

Uncategorized - Investments in the Humboldt County Treasury Investment Pool and Local Agency Investment Fund are not measured using the input levels above because the Commission's transactions are based on a stable net asset value per share. All contributions and redemptions are transacted at \$1.00 net asset value per share.

The Commission's fair value measurements at June 30, 2023 were as follows:

	Uncategoriz			
Investment in county treasury	\$	411,073		
Local agency investment fund		3,286,178		
Total fair market value of investments	\$	3,697,251		

NOTE 3 – ACCOUNTS RECEIVABLE

Accounts receivable at June 30, 2023 consisted of the following:

	Com	anal Fund	G	overnmental	
	Gen	eral Fund		Funds	
State Children and Families Commission - Prop 10	\$	224,434	\$	-	\$
State Children and Families Commission - Impact Funds		-		70,367	
State Children and Families Commission - Other		215,237		-	
Local Government		163,555		-	
Total	\$	603,226	\$	70,367	\$

NOTE 4 – ACCRUED LIABILITIES

Accrued liabilities at June 30, 2023 consisted of the following:

			Non-Major			Total	
			Governmental		G	Sovernmental	
	Gen	General Fund		Funds	Activities		
Payroll	\$	16,670	\$	-	\$	16,670	
Vendors payable		227,977		3,062		231,039	
Total	\$	244,647	\$	3,062	\$	247,709	

Non-Major

Total
Governmental
Activities

224,434 70,367 215,237 163,555 673,593

NOTE 5 – LONG-TERM LIABILITIES

		Balance						Balance	Ba	lance Due
	Ju	ly 01, 2022	Α	dditions	D	eductions	Ju	ıne 30, 2023	In	One Year
Governmental Activities										_
Compensated absences	\$	19,154	\$	14,321	\$	-	\$	33,475	\$	-
Net pension liability		790,339		619,852		-		1,410,191		-
Total	\$	809,493	\$	634,173	\$	-	\$	1,443,666	\$	-

• Payments for compensated absences are typically liquidated in the General Fund and the Non-Major Governmental Fund.

NOTE 5 – LONG-TERM LIABILITIES (continued)

A. Compensated Absences

Total unpaid employee compensated absences as of June 30, 2023 amounted to \$33,475. This amount is included as part of long-term liabilities in the government-wide financial statements.

B. Net Pension Liability

The Commission's beginning net pension liability was \$790,339 and increased by \$619,852 during the year ended June 30, 2023. The ending net pension liability at June 30, 2023 was \$1,410,191. See Note 7 for additional information regarding the net pension liability.

NOTE 6 - FUND BALANCES

Fund balances were composed of the following elements at June 30, 2023:

				Non-Major		Total
			G	overnmental	G	overnmental
	Ge	neral Fund	Funds			Funds
Restricted						
First 5 CA funds	\$	-	\$	311,209	\$	311,209
Total restricted		-		311,209		311,209
Committed						
Sustainability funds		3,212,961		-		3,212,961
Programs and program services		1,067,853		-		1,067,853
Total committed		4,280,814		-		4,280,814
Total	\$	4,280,814	\$	311,209	\$	4,592,023

The Commission is committed to maintaining a prudent level of financial resources to protect against the need to reduce service levels because of temporary revenue shortfalls or unpredicted expenditures.

NOTE 7 – PENSION PLAN

Qualified employees are covered under a multiple-employer contributory retirement plan maintained by an agency of the State of California. Classified employees are members of the California Public Employees' Retirement System (CalPERS). The Commission reported its proportionate share of the net pension liabilities, pension expense, deferred outflow of resources, and deferred inflow of resources for the plan as follows:

	Ne	et pension liability	Deferred outflows related to pensions		ws related related to		Pension expense	
PERS Pension	\$	1,410,191	\$	568,961	\$	454,473	\$	773,371
Total	\$	1,410,191	\$	568,961	\$	454,473	\$	773,371

California Public Employees' Retirement System (CalPERS)

Plan Description

The Commission contributes to the School Employer Pool under the California Public Employees' Retirement System (CalPERS); a cost-sharing multiple-employer public employee retirement system defined benefit pension plan administered by CalPERS. The plan provides retirement and disability benefits, annual cost-of-living adjustments, and death benefits to plan members and beneficiaries. Benefit provisions are established by state statutes, as legislatively amended, within the Public Employees' Retirement Laws. CalPERS issues a separate comprehensive annual financial report that includes financial statements and required supplementary information. Copies of the CalPERS annual financial report may be obtained from the CalPERS Executive Office, 400 P Street, Sacramento, CA 95811.

Benefits Provided

The benefits for the defined benefit plan are based on members' years of service, age, final compensation, and benefit formula. Benefits are provided for disability, death, and survivors of eligible members or beneficiaries. Members become fully vested in their retirement benefits earned to date after five years of credited service.

Contributions

Active plan members who entered into the plan prior to January 1, 2013, are required to contribute 7.0% of their salary. The California Public Employees' Pension Reform Act (PEPRA) specifies that new members entering into the plan on or after January 1, 2013, shall pay the higher of fifty percent of normal costs or 7% of their salary. Additionally, for new members entering the plan on or after January 1, 2013, the employer is prohibited from paying any of the employee contribution to CalPERS unless the employer payment of the member's contribution is specified in an employment agreement or collective bargaining agreement that expires after January 1, 2013.

The Commission is required to contribute an actuarially determined rate. The actuarial methods and assumptions used for determining the rate are those adopted by the CalPERS Board of Administration. The required employer contribution rate for fiscal year 2023 was 25.37% of annual payroll. Contributions to the plan from the Commission were \$197,911 for the year ended June 30, 2023.

NOTE 7 – PENSION PLAN (continued)

California Public Employees' Retirement System (CalPERS) (continued)

Pension Liabilities, Pension Expense, and Deferred Outflows of Resources and Deferred Inflows of Resources Related to Pensions

At June 30, 2023, the Commission reported a liability of \$1,410,191 for its proportionate share of the net pension liability. The net pension liability was measured as of June 30, 2022, and the total pension liability used to calculate the net pension liability was determined by applying update procedures to an actuarial valuation as of June 30, 2021 and rolling forward the total pension liability to June 30, 2022. The Commission's proportion of the net pension liability was based on a projection of the Commission's long-term share of contributions to the pension plan relative to the projected contributions of all participating agencies, actuarially determined. At June 30, 2023, the Commission's proportion was 0.520 percent, which increased 0.209 percent from its proportion measured as of June 30, 2022.

For the year ended June 30, 2023, the Commission recognized pension expense of \$773,371. At June 30, 2023, the Commission reported deferred inflows of resources related to pensions and reported deferred outflows of resources related to pensions from the following sources:

	 red Outflows Resources	Deferred Inflows of Resources		
Differences between projected and actual earnings on plan investments Differences between expected and	\$ 168,587	\$	-	
actual experience	3,394		30,341	
Changes in assumptions Changes in proportion and differences between Commission contributions and	94,738		-	
proportionate share of contributions Commission contributions subsequent	104,331		424,132	
to the measurement date	197,911		-	
Total	\$ 568,961	\$	454,473	

The \$197,911 reported as deferred outflows of resources related to pensions resulting from Commission contributions subsequent to the measurement date will be recognized as a reduction of the net pension liability in the year ended June 30, 2024. Other amounts reported as deferred outflows of resources and deferred inflows of resources related to pensions will be recognized in pension expense as follows:

		Deteri	red Outflows	Deter	red Inflows
Year Er	nded June 30,	of F	Resources	of R	Resources
	2024	\$	174,216	\$	179,608
	2025		63,689		160,429
	2026		27,870		114,436
	2027		105,275		-
	Total	\$	371,050	\$	454,473

NOTE 7 – PENSION PLAN (continued)

California Public Employees' Retirement System (CalPERS) (continued)

Actuarial Assumptions

The total pension liability was determined by applying update procedures to an actuarial valuation as of June 30, 2021, and rolling forward the total pension liability to June 30, 2022 using the following actuarial assumptions, applied to all periods included in the measurement:

Inflation 2.50% Discount Rate 6.90%

Salary Increases Varies by Entry Age and Service

CalPERS uses custom mortality tables to best fit the patterns of mortality among its members. These custom tables are derived using CalPERS' membership data for all funds. The table includes 15 years of mortality improvements using the Society of Actuaries Scale 90% of scale MP 2016.

The actuarial assumptions used in the June 30, 2021, valuation were based on the results of an actuarial experience study for the period from 2000 through 2019.

The long-term expected rate of return on pension plan investments was determined using a building block method in which best estimate ranges of expected future real rates of return (expected returns, net of pension plan investment expense and inflation) are developed for each major asset class. In determining the long-term expected rate of return, both short-term and long-term market return expectations as well as the expected pension fund cash flows were taken into account. Such cash flows were developed assuming that both members and employers will make their required contributions on time and as scheduled in all future years. Using historical returns of all the funds' asset classes, expected compound (geometric) returns were calculated over the short-term (first 10 years) and the long-term (11+ years) using a building block approach. Using the expected nominal returns for both short-term and long-term, the present value of benefits was calculated for each fund. The expected rate of return was set by calculating the single equivalent expected return that arrived at the same present value of benefits for cash flows as the one calculated using both short-term and long-term returns. The expected rate of return was then set equivalent to the single equivalent rate calculated above and adjusted to account for assumed administrative expenses.

NOTE 7 – PENSION PLAN (continued)

California Public Employees' Retirement System (CalPERS) (continued)

Actuarial Assumptions (continued)

The table below reflects long-term expected real rate of return by asset class. The rate of return was calculated using the capital market assumptions applied to determine the discount rate and asset allocation. These geometric rates of return are net of administrative expenses.

Asset Class	Assumed Asset Allocation	Real Return Years 1 – 10*
Global Equity – cap-weighted	30.0%	4.45%
Global Equity – non-cap-weighted	12.0%	3.84%
Private Equity	13.0%	7.28%
Treasury	5.0%	0.27%
Mortgage-backed securities	5.0%	0.50%
Investment grade corporates	10.0%	1.56%
High yield	5.0%	2.27%
Emerging market debt	5.0%	2.48%
Private debt	5.0%	3.57%
Real assets	15.0%	3.21%
Leverage	(5.0)%	(0.59)%
	100.0%	

^{*}An expected inflation of 2.50% used for this period. Figures are based on the 2021-22 CalPERS Asset Liability Management Study

Discount Rate

The discount rate used to measure the total pension liability was 6.90 percent. A projection of the expected benefit payments and contributions was performed to determine if assets would run out. The test revealed the assets would not run out. Therefore, the long-term expected rate of return on pension plan investments was applied to all periods of projected benefit payments to determine the total pension liability for the Schools Pool. The results of the crossover testing for the Schools Pool are presented in a detailed report that can be obtained at CalPERS' website.

Sensitivity of the Commission's Proportionate Share of the Net Pension Liability to Changes in the Discount Rate

The following presents the Commission's proportionate share of the net pension liability calculated using the discount rate of 6.90 percent, as well as what the Commission's proportionate share of the net pension liability would be if it were calculated using a discount rate that is 1-percentage-point lower (5.90 percent) or 1-percentage-point higher (7.90 percent) than the current rate:

	1% Decrease (5.90%)		Current Discount Rate (6.90%)		1%		
					Increase (7.90%)		
Commission's proportionate share of		_		_		_	
the net pension liability	\$	2,008,484	\$	1,410,191	\$	913,213	

Pension plan fiduciary net position

Detailed information about the pension plan's fiduciary net position is available in the separately issued CalPERS financial report.

NOTE 8 - RELATED PARTY TRANSACTIONS

During the fiscal year ended June 30, 2023, the Commission paid the County of Humboldt, a related party, for services. These services included information services, overhead, administrative services, and central services totaling \$42,453.

NOTE 9 – PROGRAM EVALUATION

The Commission spent \$61,964 on program evaluation during the fiscal year ended June 30, 2023.

NOTE 10 - RISK MANAGEMENT

The Commission is exposed to various risks of loss related to loss or damage to property, general liability and workers' compensation. The Commission manages these risks of loss through the participation in the County of Humboldt's insurance program. There have been no significant reductions in insurance coverage from prior year. For each of the past 4 years, settlements did not exceed insurance coverage.

NOTE 11 – SECTION 30131.4 OF THE CALIFORNIA TAX AND REVENUE CODE CERTIFICATION

The Commission has certified that the supplant requirement stated in Section 30131.4 of the California Tax and Revenue Code has been met.

NOTE 12 - CONTINGENT LIABILITIES

The Commission receives funding from the State of California Proposition 10, the Children and Families First Act, to fund programs that promote, support, and improve the early development of children from prenatal through age five. These programs must be in compliance with applicable laws and may be subject to financial and compliance audits by the State. The amount, if any, of expenditures which may be disallowed by the State cannot be determined at this time, although the County's management does not expect such amounts, if any, to be material.

NOTE 13 - DEFERRED OUTFLOWS/INFLOWS OF RESOURCES

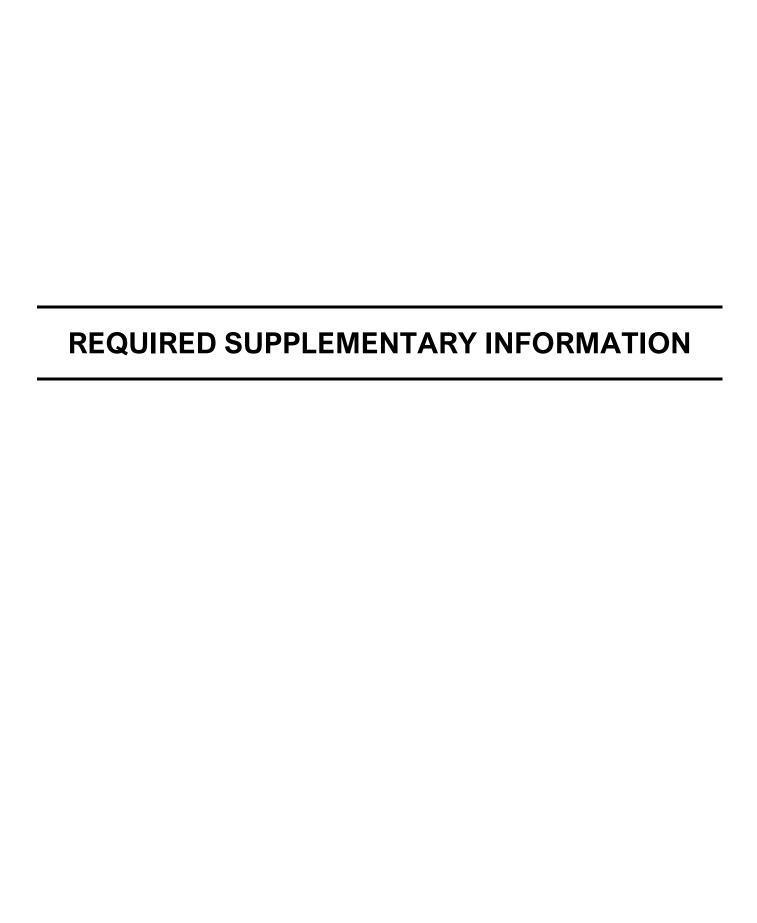
Pension Plan

Pursuant to GASB Statement No. 68, *Accounting and Financial Reporting for Pensions*, the Commission recognized deferred outflows of resources related to pensions and deferred inflows of resources related to pensions in the Entitywide financial statements. Further information regarding the deferred outflows of resources and deferred inflows of resources can be found at Note 7. At June 30, 2023, total deferred outflows related to pensions was \$568,961 and total deferred inflows related to pensions was \$454,473.

NOTE 14 - RESTATEMENT OF FUND BALANCE/NET POSITION

The beginning fund balance of the General Fund and the beginning net position of Governmental Activities have been restated in order to record year-end accruals not properly recorded in the prior years. In addition, restatements were needed as the Commission transitions away from the County's financial system. The effect on beginning fund balance and beginning net position are presented as follows:

		vernmental Activities
Net Position - Beginning, as Previously Reported	\$	4,461,741
Restatement	Ψ	(638,960)
Net Position - Beginning, as Restated	\$	3,822,781
	Ge	neral Fund
Fund Balance - Beginning, as Previously Reported	\$	4,919,529
Restatement		(638,960)
Fund Balance - Beginning, as Restated	\$	4,280,569



HUMBOLDT COUNTY CHILDREN AND FAMILIES COMMISSION GENERAL FUND – BUDGETARY COMPARISON SCHEDULE FOR THE YEAR ENDED JUNE 30, 2023

	Budgeted	Amo		Var	Variances -	
	 Original		Final	Actual*	Final	to Actual
REVENUES	 					
State Children and Families Commission - Prop 10	\$ 821,891	\$	821,891	\$ 821,891	\$	-
State Children and Families Commission - Other	822,844		822,844	822,844		-
Other local revenues	433,265		433,265	433,265		-
Interest	354		354	354		-
Total Revenues	2,078,354		2,078,354	2,078,354		
EXPENDITURES						
Program expenditures						
Program services	1,862,967		1,862,967	1,724,583		138,384
Implementation expenditures						
Administrative expenditures						
Salaries and employee benefits	254,797		254,797	267,593		(12,796)
Professional services	10,000		10,000	17,443		(7,443)
Special department expense	25,000		25,000	11,477		13,523
Transportation and travel	15,000		15,000	10,996		4,004
Office supplies and expense	35,120		35,120	29,005		6,115
Insurance	-		-	7,991		(7,991)
Rent	37,600		37,600	34,076		3,524
County of Humboldt overhead charges	 -		-	25,123		(25,123)
Total Expenditures	2,240,484		2,240,484	2,128,287		112,197
NET CHANGE IN FUND BALANCE	(162,130)		(162,130)	(49,933)	112,197
Fund Balance - Beginning, as Restated	 1,492,823		1,492,823	1,117,786		(375,037)
Fund Balance - Ending	\$ 1,330,693	\$	1,330,693	\$ 1,067,853	\$	(262,840)

^{*} The actual amounts reported on this schedule do not agree with the amounts reported on the Statement of Revenues, Expenditures, and Changes in Fund Balance for the following reason:

Actual amounts reported in this schedule are for the General Fund only, and do not agree with the amounts reported on the Statement of Revenues, Expenditures, and Changes in Fund Balances because the amounts on that schedule include the financial activity of the Sustainability Fund, in accordance with the fund type definitions promulgated by GASB Statement No. 54.

HUMBOLDT COUNTY CHILDREN AND FAMILIES COMMISSION SCHEDULE OF THE COMMISSION'S PROPORTIONATE SHARE OF THE NET PENSION LIABILITY - CALPERS FOR THE YEAR ENDED JUNE 30, 2023

	Jun	e 30, 2023	June	30, 2022	Jun	ne 30, 2021	Ju	ne 30, 2020	Jun	e 30, 2019	June	30, 2018	Jur	ne 30, 2017	Jui	ne 30, 2016	June	30, 2015
Commission's proportion of the net pension liability		0.520%		0.311%		0.337%		0.212%		0.187%		0.149%		0.228%		0.219%		0.194%
Commission's proportionate share of the net pension liability	\$	1,410,191	\$	790,339	\$	858,298	\$	505,663	\$	431,606	\$	334,677	\$	471,431	\$	390,609	\$	320,001
Commission's covered payroll	\$	465,198	\$	340,160	\$	260,703	\$	212,084	\$	172,479	\$	140,710	\$	171,636	\$	179,678	\$	151,081
Commission's proportionate share of the net pension liability as a percentage of its covered payroll		303.1%		232.3%		329.2%		238.4%		250.2%		237.8%		274.7%		217.4%		211.8%
Plan fiduciary net position as a percentage of the total pension liability		70.3%		69.4%		69.4%		70.0%		70.8%		71.9%		73.9%		79.4%		83.4%

The amounts presented for each fiscal year were determined as of the year-end that occurred one year prior.

HUMBOLDT COUNTY CHILDREN AND FAMILIES COMMISSION SCHEDULE OF COMMISSION CONTRIBUTIONS - CALPERS FOR THE YEAR ENDED JUNE 30, 2023

	_ Jun	e 30, 2023	Jur	ne 30, 2022	Ju	ne 30, 2021	Jun	e 30, 2020	Jur	ne 30, 2019	Ju	ne 30, 2018	June	30, 2017	Jun	e 30, 2016	June	e 30, 2015
Contractually required contribution	\$	197,911	\$	154,323	\$	89,175	\$	87,721	\$	48,403	\$	39,595	\$	29,105	\$	44,036	\$	40,479
Contributions in relation to the contractually required contribution*		(197,911)		(154,323)		(89,175)		(87,721)		(48,403)		(39,595)		(29,105)		(44,036)		(40,479)
Contribution deficiency (excess)	\$	-	\$	-	\$	-	\$		\$	-	\$	-	\$		\$	-	\$	-
Commission's covered payroll	\$	614,923	\$	465,198	\$	340,160		260,703	\$	212,084	\$	172,479	\$	140,710	\$	171,636	\$	179,678
Contributions as a percentage of covered payroll		32.18%		33.17%		26.22%		33.65%		22.82%		22.96%		20.68%		25.66%		22.53%

^{*}Amounts do not include on-behalf contributions

HUMBOLDT COUNTY CHILDREN AND FAMILIES COMMISSION NOTES TO REQUIRED SUPPLEMENTARY INFORMATION FOR THE YEAR ENDED JUNE 30, 2023

NOTE 1 – PURPOSE OF SCHEDULES

Budgetary Comparison Schedule

This schedule is required by GASB Statement No. 34 as required supplementary information (RSI) for the General Fund. The budgetary comparison schedule presents both (a) the original and (b) the final appropriated budgets for the reporting period as well as (c) actual inflows, outflows, and balances, stated on the Commission's budgetary basis. A separate column to report the variance between the final budget and actual amounts is also presented, although not required.

Schedule of the Commission's Proportionate Share of the Net Pension Liability

This 10-year schedule is required by GASB Statement No. 68 for each cost-sharing pension plan. Until a full 10-year trend is compiled, the schedule will only show those years under which GASB Statement No. 68 was applicable. The schedule presents the Commission's proportion (percentage) of the collective net pension liability, the Commission's proportionate share (amount) of the collective net pension liability, the Commission's covered-employee payroll, the Commission's proportionate share (amount) of the collective net pension liability as a percentage of the employer's covered-employee payroll, and the pension plan's fiduciary net position as a percentage of the total pension liability.

Changes in Benefit Terms

There were no changes in benefit terms since the previous valuation for CalPERS.

Changes in Assumptions

The discount rate changed from 7.15% to 6.90% and the inflation rate changed from 2.625% to 2.50% since the previous measurement for CalPERS.

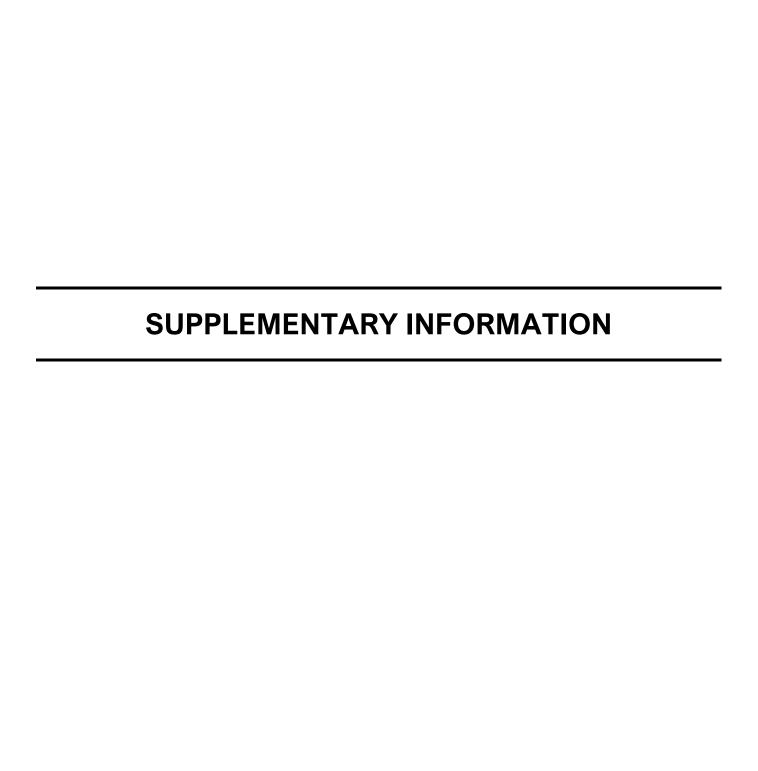
Schedule of Commission Contributions

This 10-year schedule is required by GASB Statement No. 68 for each cost-sharing pension plan. Until a full 10-year trend is compiled, the schedule will only show those years under which GASB Statement No. 68 was applicable. The schedule presents the Commission's statutorily or contractually required employer contribution, the amount of contributions recognized by the pension plan in relation to the statutorily or contractually required employer contribution and the amount of contributions recognized by the pension plan in relation to the statutorily or contractually required employer contribution, the Commission's covered-employee payroll, and the amount of contributions recognized by the pension plan in relation to the statutorily or contractually required employer contributions as a percentage of the Commission's covered-employee payroll.

NOTE 2 - EXCESS OF EXPENDITURES OVER APPROPRIATIONS

For the year ended June 30, 2023, the District incurred an excess of expenditures over appropriations in the individual major fund presented in the Budgetary Comparison Schedule by major account code.

	Expenditures and Other Uses						
	Budget			Actual	Excess		
Implementation expenditures							
Administrative expenditures							
Salaries and employee benefits	\$	254,797	\$	267,593	\$	12,796	
Professional services	\$	10,000	\$	17,443	\$	7,443	
Insurance	\$	-	\$	7,991	\$	7,991	
County of Humboldt overhead charges	\$	-	\$	25,123	\$	25,123	



HUMBOLDT COUNTY CHILDREN AND FAMILIES COMMISSION COMBINING BALANCE SHEET JUNE 30, 2023

			N	lon-Major
			Go	vernmental
	First	5 CA Fund		Funds
ASSETS				
Cash and cash equivalents	\$	243,904	\$	243,904
Accounts receivable		70,367		70,367
Total Assets	\$	314,271	\$	314,271
LIABILITIES				
Accrued liabilities	\$	3,062	\$	3,062
Total Liabilities		3,062		3,062
FUND BALANCES				_
Restricted				
First 5 CA funds		311,209		311,209
Total Fund Balances		311,209		311,209
Total Liabilities and Fund Balance	\$	314,271	\$	314,271

HUMBOLDT COUNTY CHILDREN AND FAMILIES COMMISSION COMBINING STATEMENT OF REVENUES, EXPENDITURES, AND CHANGES IN FUND BALANCES FOR THE YEAR ENDED JUNE 30, 2023

			Non-Major overnmental
	First	5 CA Fund	Funds
REVENUES			
State Children and Families Commission - Impact Funds	\$	165,496	\$ 165,496
Total Revenues		165,496	165,496
EXPENDITURES			
Program expenditures			
Program services		135,896	135,896
Total Expenditures		135,896	135,896
NET CHANGE IN FUND BALANCE		29,600	29,600
Fund Balance - Beginning, as restated		281,609	281,609
Fund Balance - Ending	\$	311,209	\$ 311,209

HUMBOLDT COUNTY CHILDREN AND FAMILIES COMMISSION COMBINING BALANCE SHEET – GENERAL FUND SUB-FUNDS JUNE 30, 2023

	General Fund	Sust	tainability Fund	Total General Fund
ASSETS				
Cash and cash equivalents	\$ 709,274	\$	3,212,961	\$ 3,922,235
Accounts receivable	 603,226		-	603,226
Total Assets	\$ 1,312,500	\$	3,212,961	\$ 4,525,461
LIABILITIES				
Accrued liabilities	\$ 244,647	\$	-	\$ 244,647
Total Liabilities	244,647		-	244,647
FUND BALANCES				_
Committed				
Sustainability	-		3,212,961	3,212,961
Programs and Program Services	 1,067,853		-	1,067,853
Total Fund Balances	1,067,853	•	3,212,961	4,280,814
Total Liabilities and Fund Balance	\$ 1,312,500	\$	3,212,961	\$ 4,525,461

HUMBOLDT COUNTY CHILDREN AND FAMILIES COMMISSION COMBINING STATEMENT OF REVENUES, EXPENDITURES, AND CHANGES IN FUND BALANCES GENERAL FUND SUB-FUNDS FOR THE YEAR ENDED JUNE 30, 2023

	Ge	neral Fund	Sustainability Fund	Total General Fund
REVENUES	-			
State Children and Families Commission - Prop 10	\$	821,891	\$ -	\$ 821,891
State Children and Families Commission - Impact Funds			-	-
State Children and Families Commission - Other		822,844	-	822,844
Other local revenues		433,265	-	433,265
Interest		354	50,178	50,532
Total Revenues		2,078,354	50,178	2,128,532
EXPENDITURES				
Program expenditures				
Program services		1,724,583	-	1,724,583
Implementation expenditures				
Administrative expenditures				
Salaries and employee benefits		267,593	-	267,593
Professional services		17,443	-	17,443
Special department expense		11,477	-	11,477
Transportation and travel		10,996	-	10,996
Office supplies and expense		29,005	-	29,005
Insurance		7,991	-	7,991
Rent		34,076	-	34,076
County of Humboldt overhead charges		25,123	-	25,123
Total Expenditures		2,128,287	=	2,128,287
NET CHANGE IN FUND BALANCE		(49,933)	50,178	245
Fund Balance - Beginning, as restated		1,117,786	3,162,783	4,280,569
Fund Balance - Ending	\$	1,067,853	\$ 3,212,961	\$ 4,280,814

HUMBOLDT COUNTY CHILDREN AND FAMILIES COMMISSION NOTES TO SUPPLEMENTARY INFORMATION JUNE 30, 2023

NOTE 1 – PURPOSE OF SCHEDULES

Combining Statements - Non-Major Funds

These statements provide information on the Commission's non-major fund.

Combining Statements – General Fund Sub-Funds

These statements provide information on the Commission's General Fund Sub-Funds prior to GASB 54 presentation.



REPORT ON INTERNAL CONTROL OVER FINANCIAL REPORTING AND ON COMPLIANCE AND OTHER MATTERS BASED ON AN AUDIT OF FINANCIAL STATEMENTS PERFORMED IN ACCORDANCE WITH GOVERNMENT AUDITING STANDARDS

Independent Auditor's Report

Board of Commissioners Humboldt County Children and Families Commission Eureka, California

We have audited, in accordance with the auditing standards generally accepted in the United States of America and the standards applicable to financial audits contained in *Government Auditing Standards* issued by the Comptroller General of the United States, the financial statements of the governmental activities, the major fund, and the aggregate remaining fund information of Humboldt County Children and Families Commission, as of and for the year ended June 30, 2023, and the related notes to the financial statements, which collectively comprise the Humboldt County Children and Families Commission's basic financial statements, and have issued our report thereon dated October 31, 2023.

Report on Internal Control over Financial Reporting

In planning and performing our audit of the financial statements, we considered Humboldt County Children and Families Commission's internal control over financial reporting (internal control) as a basis for designing audit procedures that are appropriate in the circumstances for the purpose of expressing our opinions on the financial statements, but not for the purpose of expressing an opinion on the effectiveness of Humboldt County Children and Families Commission's internal control. Accordingly, we do not express an opinion on the effectiveness of Humboldt County Children and Families Commission's internal control.

A deficiency in internal control exists when the design or operation of a control does not allow management or employees, in the normal course of performing their assigned functions, to prevent, or detect and correct, misstatements on a timely basis. A material weakness is a deficiency, or a combination of deficiencies, in internal control, such that there is a reasonable possibility that a material misstatement of the entity's financial statements will not be prevented, or detected and corrected on a timely basis. A significant deficiency is a deficiency, or a combination of deficiencies, in internal control that is less severe than a material weakness, yet important enough to merit attention by those charged with governance.

Our consideration of internal control was for the limited purpose described in the first paragraph of this section and was not designed to identify all deficiencies in internal control that might be material weaknesses or significant deficiencies and therefore, material weaknesses or significant deficiencies may exist that were not identified. Given these limitations, during our audit we did not identify any deficiencies in internal control that we consider to be material weaknesses.

Report on Compliance and Other Matters

Christy White, Inc.

As part of obtaining reasonable assurance about whether Humboldt County Children and Families Commission's financial statements are free of material misstatement, we performed tests of its compliance with certain provisions of laws, regulations, contracts, and grant agreements, noncompliance with which could have a direct and material effect on the financial statements. However, providing an opinion on compliance with those provisions was not an objective of our audit, and accordingly, we do not express such an opinion. The results of our tests disclosed no instances of noncompliance or other matters that are required to be reported under *Government Auditing Standards*.

Purpose of this Report

The purpose of this report is solely to describe the scope of our testing of internal control and compliance and the results of that testing, and not to provide an opinion on the effectiveness of the Commission's internal control or on compliance. This report is an integral part of an audit performed in accordance with Government Auditing Standards in considering the Humboldt County Children and Families Commission's internal control and compliance. Accordingly, this communication is not suitable for any other purpose.

San Diego, California October 31, 2023

REPORT ON STATE COMPLIANCE

Independent Auditors' Report

Board of Commissioners Humboldt County Children and Families Commission Eureka. California

Report on State Compliance

Opinion on State Compliance

We have audited the Humboldt County Children and Families Commission's (Commission) compliance with the requirements specified in the State of California's Standards and Procedures for Audits of Local Entities Administering the California Children and Families Act, issued by the State Controller's Office, applicable to the Commission's statutory requirements identified below for the year ended June 30, 2023.

In our opinion, Humboldt County Children and Families Commission complied, in all material respects, with the types of compliance requirements referred to above that could have a direct and material effect on the applicable state programs for the year ended June 30, 2023.

Basis for Opinion on State Compliance

We conducted our audit of compliance in accordance with auditing standards generally accepted in the United States of America (GAAS), the standards applicable to financial audits contained in Government Auditing Standards, issued by the Comptroller General of the United States, and the State of California's Standards and Procedures for Audits of Local Entities Administering the California Children and Families Act, issued by the State Controller's Office. Our responsibilities under those standards are further described in the Auditor's Responsibilities for the Audit of Compliance section of our report. We are required to be independent of the Commission and to meet our other ethical responsibilities, in accordance with the relevant ethical requirements relating to our audit.

We believe that the audit evidence we have obtained is sufficient and appropriate to provide a basis for our opinion. Our audit does not provide a legal determination of the Commission's compliance with the compliance requirements referred to above.

Responsibilities of Management for Compliance

Management is responsible for compliance with the requirements referred to above, and for the design, implementation, and maintenance of effective internal control over compliance with the requirements of laws, statutes, regulations, rules, and provisions of contracts or grant agreements applicable to the California Children and Families Program.

Auditor's Responsibilities for the Audit for State Compliance

Our objectives are to obtain reasonable assurance about whether the material noncompliance with the compliance requirements referred to above occurred, whether due to fraud or error, and express an opinion on the Commission's compliance based on our audit. Reasonable assurance is a high level of assurance but is not absolute assurance and therefore is not a guarantee that an audit conducted in accordance with GAAS, Government Auditing Standards, and the State of California's Standards and Procedures for Audits of Local Entities Administering the California Children and Families Act will always detect a material misstatement when it exists. The risk of not detecting a material misstatement resulting from fraud is higher than for one resulting from error, as fraud may involve collusion, forgery, intentional omissions, misrepresentations, or the override of internal control. Noncompliance with the compliance requirements referred to above is considered material if there is a substantial likelihood that, individually or in the aggregate, it would influence the judgment made by a reasonable user of the report on compliance about the Commission's compliance with the requirements of the California Children and Families Program as a whole.

In performing an audit in accordance with GAAS, Government Auditing Standards, and the Standards and Procedures for Audits of Local Entities Administering the California Children and Families Act, we:

- Exercise professional judgment and maintain professional skepticism throughout the audit;
- Identify and assess the risks of material noncompliance, whether due to fraud or error, and design and
 perform audit procedures responsive to those risks. Such procedures include examining, on a test basis,
 evidence regarding the Commission's compliance with the compliance requirements referred to above and
 performing such other procedures as we consider necessary in the circumstances;
- Obtain an understanding of the Commission's internal control over compliance relevant to the audit in order
 to design audit procedures that are appropriate in the circumstances and to test and report on internal control
 over compliance in accordance with the State of California's Standards and Procedures for Audits of Local
 Entities Administering the California Children and Families Act, but not for the purpose of expressing an
 opinion on the effectiveness of the Commission's internal controls over compliance. Accordingly, we express
 no such opinion; and
- Select and test transactions and records to determine the Commission's compliance with the state laws and regulations applicable to the following items:

DESCRIPTION	PROCEDURES INAUDIT GUIDE	PROCEDURES PERFORMED
Contracting and Procurement	6	Yes
Administrative Costs	3	Yes
Conflict of Interest	3	Yes
County Ordinance	4	Yes
Long - Range Financial Plans	2	Yes
Financial Condition of the Commission	1	Yes
Program Evaluation	3	Yes
Salaries and Benefits Policies	2	Yes

We are required to communicate with those charged with governance regarding, among other matters, the planned scope and timing of the audit and any significant deficiencies and material weaknesses in internal control over compliance that we identify during the audit.

Report on Internal Control Over Compliance

A deficiency in internal control over compliance exists when the design or operation of a control over compliance does not allow management or employees, in the normal course of performing their assigned functions, to prevent, or detect and correct, noncompliance with a type of compliance requirement of a state program on a timely basis. A material weakness in internal control over compliance is a deficiency, or combination of deficiencies, in internal control over compliance, such that there is a reasonable possibility that material noncompliance with a type of compliance requirement of a state program will not be prevented, or detected and corrected, on a timely basis. A significant deficiency in internal control over compliance is a deficiency, or a combination of deficiencies, in internal control over compliance with a type of compliance requirement of a state program that is less severe than a material weakness in internal control over compliance, yet important enough to merit attention by those charged with governance.

Our consideration of internal control over compliance was for the limited purpose described in the Auditor's Responsibilities for the Audit of Compliance section above and was not designed to identify all deficiencies in internal control over compliance that might be material weaknesses or significant deficiencies in internal control over compliance. Given these limitations, during our audit, we did not identify any deficiencies in internal control over compliance that we consider to be material weaknesses, as defined above. However, material weaknesses or significant deficiencies in internal control over compliance may exist that were not identified.

Our audit was not designed for the purpose of expressing an opinion on the effectiveness of internal control over compliance. Accordingly, no such opinion is expressed.

The purpose of this report on internal control over compliance is solely to describe the scope of our testing of internal control over compliance and the results of that testing based on the State of California's Standards and Procedures for Audits of Local Entities Administering the California Children and Families Act. Accordingly, this report is not suitable for any other purpose.

San Diego, California October 31, 2023

Christy White, Inc.

SCHEDULE OF FINDINGS AND QUESTIONED COSTS

HUMBOLDT COUNTY CHILDREN AND FAMILIES COMMISSION SUMMARY OF AUDITORS' RESULTS FOR THE YEAR ENDED JUNE 30, 2023

FINANCIAL STATEMENTS	
Type of auditors' report issued:	Unmodified
Internal control over financial reporting:	
Material weakness(es) identified?	No
Significant deficiency(ies) identified?	None Reported
Non-compliance material to financial statements noted?	No
STATE AWARDS	
Internal control over state programs:	
Material weaknesses identified?	No
Significant deficiency(ies) identified?	None Reported
Any audit findings disclosed that are required to be reported in accordance	
with 2022-23 State of California's Standards and Procedures for Audits	
of Local Entities Administering the California Children and Families Act?	No
Type of auditors' report issued on compliance for state programs:	Unmodified

HUMBOLDT COUNTY CHILDREN AND FAMILIES COMMISSION SCHEDULE OF FINDINGS AND QUESTIONED COSTS FOR THE YEAR ENDED JUNE 30, 2023

There were no financial statement findings or findings of non-compliance for the year ended June 30, 2023.

HUMBOLDT COUNTY CHILDREN AND FAMILIES COMMISSION SUMMARY SCHEDULE OF PRIOR AUDIT FINDINGS FOR THE YEAR ENDED JUNE 30, 2023

FINDING #2022-001: YEAR-END CLOSING PROCESS

Criteria: Management is responsible for designing and implementing a system of internal controls over financial reporting that provides reasonable assurance that misstatements affecting the financial statements are prevented or detected and corrected through normal operating procedures. Financial controls for best business practices should include proper year-end closing procedures, including the reconciliation of balance sheet accounts.

Condition: The Commission has an agreement with the County of Humboldt Auditor Controller's Office for accounting and oversight services. This agreement includes beginning balance sheet account roll forward, journal entry posting, recording of revenue and expenditures, and year end closing processes. During the 2021-22 year, we noted that the County of Humboldt Auditor Controller's Office did not meet the expectations included in the Commission's agreement for accounting and oversight services. As a result, the Commission sought an extension on the audit report as well as the need to manually post numerous audit adjustments and restatements.

Several audit adjustments were recorded in the financial statements to accurately report receivables, and accrued liabilities as well as recognize revenue and expenditures in accordance with generally accepted accounting principles (GAAP) applicable to the Commission.

Cause: The formal financial closing process was not followed.

Effect: Potential errors in accounting records and financial reporting may exist. Audit adjustments were necessary to accurately report financial data in accordance with GAAP.

Repeat Finding: This is a repeat finding.

Recommendation: We recommend that the Commission work with the County of Humboldt's Auditor Controllers Office to ensure that the financial closing process is following and the elements of their agreement for accounting and oversight services are followed.

Corrective Action Plan: During 2022, First 5 Humboldt renegotiated the memorandum of understanding with the County of Humboldt to remove on-going fiscal operations from the County and established accounts and procedures independent of the County. While no longer in a contractual relationship regarding financial operations, First 5 Humboldt will 1) continue to work with the County on closing their formal financial closing process, 2) request regular meetings/updates with the County Administrative Officer (CAO) and Auditor Controller regarding progress on the closing process, and 3) work with outside counsel on options for the Commission, up to and including litigation, should adequate progress not be apparent.

Current Status: Implemented.